



1. Remove the engine cover




2. Locate the pcv line




3. Unplug hose from the top




4. Connect fitting to the line




5. Connect the small hose to the fitting



6. Connect the longer hose to the top



- 7. Connect the smaller hose to the "IN" side of the catch can
- 8. Connect the bigger hose to the "OUT" side of the catch can



9. Locate the two extruding bolts to attach bracket



10.Use provided nuts to attach bracket



11. Mount catch can on bracket

